0

# 2024 Campus Safety and Security Survey

Institution: (228316002)

User ID: C2283161

# **Screening Questions**

Please answer these questions carefully. The answers you provide will determine which screens you will be asked to complete for this data collection.

# 1. Does your institution provide On-campus Student Housing Facilities?

• No.

• Yes. (If Yes is selected, you must enter the number of student housing facilities below and enter Fire Statistics for each facility.)

Number of On-campus Student Housing Facilities:

# 2. Does your institution have any noncampus buildings or properties?

- Yes
- 🔘 No

# 3. Have you combined statistics that you received from the local or state police with your institution statistics for this report? If you answer No to this question, you will be asked to provide the data you received from the local and state police separately.

- Yes. Local and/or state law enforcement agencies provided us with statistics that we are combining with statistics collected by our campus security authorities.
- No. We are not combining the statistics because we cannot determine whether the statistics we obtained from local and/or state law enforcement agencies are for on-campus incidents or public property incidents.
- Not available. We cannot determine if the statistics we obtained from local and/or state law enforcement agencies are for our Clery geography.
- Not available. We made a good-faith effort to obtain statistics from local and/or state law enforcement agencies, but the agencies did not comply with

# **Criminal Offenses - On campus**

For each of the following criminal offenses, enter the number reported to have occurred On Campus.

Criminal offense	Total occurrences On campus						
	2021	2022	2023				
a. <u>Murder/Non-negligent manslaughter</u>	0	0	0				
b. <u>Manslaughter by Negligence</u>	0	0	0				
с. <u>Rape</u>	0	0	0				
d. <u>Fondling</u>	0	0	0				
e. <u>Incest</u>	0	0	0				
f. <u>Statutory rape</u>	0	0	0				
g. <u>Robbery</u>	0	0	0				
h. <u>Aggravated assault</u>	0	0	0				
i. <u>Burglary</u>	0	0	0				
j. <u>Motor vehicle theft</u> (Do not include theft <i>from</i> a motor vehicle)	0	0	0				
k. <u>Arson</u>	0	0	0				

### Caveat:

If you have changed prior years' data, you must add a caveat explaining the change. Use the following format: "For (YEAR), Line (X) was changed from (A) to (B) because (REASON)."

For years 2021 & 2022 under CO/NC property, in error we clicked "no" to question #2 in the screening questions. We did have NC property however there were no Clery crimes on our NC property.

# **Criminal Offenses - Noncampus**

For each of the following criminal offenses, enter the number reported to have occurred in or on <u>Noncampus</u> buildings or property.

Criminal offense	Total occurrences in or on Noncampus buildings or property					
	2021	2022	2023			
a. <u>Murder/Non-negligent manslaughter</u>			0			
b. <u>Manslaughter by Negligence</u>			0			
с. <u>Rape</u>			0			
d. <u>Fondling</u>			0			
e. <u>Incest</u>			0			
f. <u>Statutory rape</u>			0			
g. <u>Robbery</u>			0			
h. <u>Aggravated assault</u>			0			

0

0

0

i. <u>Burglary</u>

# j. <u>Motor vehicle theft</u>(Do not include theft *from* a motor vehicle)

k. <u>Arson</u>

### Caveat:

# **Criminal Offenses - Public Property**

For each of the following criminal offenses, enter the number reported to have occurred on Public Property.

Criminal offense	Total occurrences on Public Property						
	2021	2022	2023				
a. <u>Murder/Non-negligent manslaughter</u>	0	0	0				
b. <u>Manslaughter by Negligence</u>	0	0	0				
c. <u>Rape</u>	0	0	0				
d. <u>Fondling</u>	0	0	0				
e. <u>Incest</u>	0	0	0				
f. <u>Statutory rape</u>	0	0	0				

g. <u>Robbery</u>	
h. <u>Aggravated assault</u>	
i. <u>Burglary</u>	0 0
j. <u>Motor vehicle theft</u> (Do not include theft <i>from</i> a motor vehicle)	0 0 0
k. <u>Arson</u>	

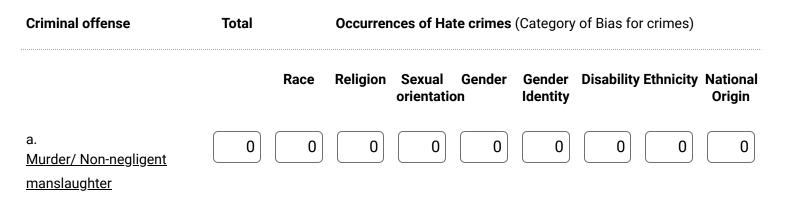
### Caveat:

9/18/24, 12:23 PM

If you have changed prior years' data, you must add a caveat explaining the change. Use the following format: "For (YEAR), Line (X) was changed from (A) to (B) because (REASON)."

# Hate Crimes - On campus

For the criminal offenses listed below, first enter the total number of <u>Hate Crimes</u> that were reported to have occurred <u>On campus</u>. Then break down each total by category of bias (e.g., race, religion).



		Race	Religion	Sexual orientatio	Gender on	Gender Identity	Disability	<b>Ethnicity</b>	National Origin
Criminal offense	Total		Occurren	ces of Ha	te crimes	(Category	of Bias fo	r crimes)	
YEAR 2022									
vandalism of property									
o. <u>Destruction/damage/</u>	0	0	0	0	0	0	0	0	0
n. Intimidation	0	0	0	0	0	0	0	0	0
m. <u>Larceny-theft</u>	0	0	0	0	0	0	0	0	0
I. <u>Simple assault</u>	0	0	0	0	0	0	0	0	0
k. <u>Arson</u>	0	0	0	0	0	0	0	0	0
j. <u>Motor vehicle theft</u> (Do not include theft <i>from</i> a motor vehicle)	0	0	0	0	0	0	0	0	0
i. <u>Burglary</u>	0	0	0	0	0	0	0	0	0
h. <u>Aggravated assault</u>	0	0	0	0	0	0	0	0	0
g. <u>Robbery</u>	0	0	0	0	0	0	0	0	0
f. <u>Statutory rape</u>	0	0	0	0	0	0	0	0	0
e. <u>Incest</u>	0	0	0	0	0	0	0	0	0
d. <u>Fondling</u>	0	0	0	0	0	0	0	0	0
c. <u>Rape</u>	0	0	0	0	0	0	0	0	0

a. <u>Murder/ Non-negligent</u> <u>manslaughter</u>	0	0	0	0	0	0	0	0	0
c. <u>Rape</u>	0	0	0	0	0	0	0	0	0
d. <u>Fondling</u>	0	0	0	0	0	0	0	0	0
e. <u>Incest</u>	0	0	0	0	0	0	0	0	0
f. <u>Statutory rape</u>	0	0	0	0	0	0	0	0	0
g. <u>Robbery</u>	0	0	0	0	0	0	0	0	0
h. <u>Aggravated assault</u>	0	0	0	0	0	0	0	0	0
i. <u>Burglary</u>	0	0	0	0	0	0	0	0	0
j. <u>Motor vehicle theft</u> (Do not include theft <i>from</i> a motor vehicle)	0	0	0	0	0	0	0	0	0
k. <u>Arson</u>	0	0	0	0	0	0	0	0	0
l. <u>Simple assault</u>	0	0	0	0	0	0	0	0	0
m. <u>Larceny-theft</u>	0	0	0	0	0	0	0	0	0
n. Intimidation	0	0	0	0	0	0	0	0	0
o. <u>Destruction/damage/</u> <u>vandalism of property</u>	0	0	0	0	0	0	0	0	0

9/18/24, 12:23 PM

Criminal offense	Total		Occurrences of Hate crimes (Category of Bias for crimes)							
		Race	Religion	Sexual Ge orientation	ender	Gender Identity	Disability	Ethnicity	National Origin	
a. <u>Murder/ Non-negligent</u> <u>manslaughter</u>	0	0	0	0	0	0	0	0	0	
с. <u>Rape</u>	0	0	0	0	0	0	0	0	0	
d. <u>Fondling</u>	0	0	0	0	0	0	0	0	0	
e. <u>Incest</u>	0	0	0	0	0	0	0	0	0	
f. <u>Statutory rape</u>	0	0	0	0	0	0	0	0	0	
g. <u>Robbery</u>	0	0	0	0	0	0	0	0	0	
h. <u>Aggravated assault</u>	0	0	0	0	0	0	0	0	0	
i. <u>Burglary</u>	0	0	0	0	0	0	0	0	0	
j. <u>Motor vehicle theft</u>	0	0	0	0	0	0	0	0	0	
k. <u>Arson</u>	0	0	0	0	0	0	0	0	0	
l. <u>Simple assault</u>	0	0	0	0	0	0	0	0	0	
m. <u>Larceny-theft</u>	0	0	0	0	0	0	0	0	0	
n. Intimidation	0	0	0	0	0	0	0	0	0	

9/18/24, 12:23 PM	2024 Campus Safety and Security Survey								
o. <u>Destruction/damage/</u>	0	0	0	0	0	0	0	0	0
<u>vandalism of property</u>									

# Caveat:

If you have changed prior years' data, you must add a caveat explaining the change. Use the following format: "For (YEAR), Line (X) was changed from (A) to (B) because (REASON)."

# Hate Crimes - Noncampus

For the criminal offenses listed below, first enter the total number of <u>Hate Crimes</u> that were reported to have occurred in or on <u>Noncampus</u> buildings or property. Then break down each total by category of bias (e.g., race, religion).

Criminal offense	Total	Occurre	nces of Hate crimes	(Category	of Bias for crimes)
	Race	Religion	Sexual Gender orientation	Gender Identity	Disability Ethnicity National Origin
a. <u>Murder/ Non-negligent</u> <u>manslaughter</u>	0 0	0	0 0	0	0 0 0
c. <u>Rape</u>	0 0	0	0 0	0	
d. <u>Fondling</u>	0 0	0	0 0	0	
e. <u>Incest</u>	0 0	0	0 0	0	
f. <u>Statutory rape</u>	0 0	0	0 0	0	0 0 0

g. <u>Robbery</u>	
h. <u>Aggravated assault</u>	
i. <u>Burglary</u>	
j. <u>Motor vehicle theft</u> (Do not include theft <i>from</i> a motor vehicle)	
k. <u>Arson</u>	
I. <u>Simple assault</u>	
m. <u>Larceny-theft</u>	
n. Intimidation	
o. <u>Destruction/damage/</u>	

vandalism of property

### Caveat:



## YEAR 2022

YEAR 2021

# Hate Crimes - Public Property

For the criminal offenses listed below, first enter the total number of Hate Crimes that were reported to have occurred

on Public Property. Then break down each total by category of bias (e.g., race, religion).

# YEAR 2023

Criminal offense	TotalOccurrences of Hate crimes (Category of Bias for crimes)						
		Race	Religion	Sexual Gender orientation	Gender Identity	Disability Ethnicity	National Origin
a. <u>Murder/ Non-negligent</u> <u>manslaughter</u>	0	0	0	0 0	0	0 0	0
c. <u>Rape</u>	0	0	0	0 0	0	0 0	0
d. <u>Fondling</u>	0	0	0	0 0	0	0 0	0
e. <u>Incest</u>	0	0	0	0 0	0	0 0	0
f. <u>Statutory rape</u>	0	0	0	0 0	0	0 0	0
g. <u>Robbery</u>	0	0	0	0 0	0	0 0	0
h. <u>Aggravated assault</u>	0	0	0	0 0	0	0 0	0
i. <u>Burglary</u>	0	0	0	0 0	0	0 0	0
j. <u>Motor vehicle theft</u> (Do not include theft <i>from</i> a motor vehicle)	0	0	0	0 0	0	0 0	0
k. <u>Arson</u>	0	0	0	0 0	0	0 0	0
l. <u>Simple assault</u>	0	0	0	0 0	0	0 0	0
m. <u>Larceny-theft</u>	0	0	0	0 0	0	0 0	0

https://surveys.ope.ed.gov/campussafety/#/read-only-survey/228316002/crime?authToken=eyJhbGciOiJIUzI1NilsInR5cCl6lkpXVCJ9.eyJ1bmlxdWV... 11/21

9/18/24, 12:23 PM

2024 Campus Safety and Security Survey

n. Intimidation	$\begin{array}{c ccccccccccccccccccccccccccccccccccc$
o. <u>Destruction/damage/</u> <u>vandalism of property</u>	

Criminal offense	Total		Occurren	ces of Hate crimes	(Category	of Bias for crimes)	
		Race	Religion	Sexual Gender orientation	Gender Identity	Disability Ethnicity	National Origin
a. <u>Murder/ Non-negligent</u> <u>manslaughter</u>	0	0	0	0 0	0	0 0	0
c. <u>Rape</u>	0	0	0	0 0	0	0 0	0
d. <u>Fondling</u>	0	0	0	0 0	0	0 0	0
e. <u>Incest</u>	0	0	0	0 0	0	0 0	0
f. <u>Statutory rape</u>	0	0	0	0 0	0	0 0	0
g. <u>Robbery</u>	0	0	0	0 0	0	0 0	0
h. <u>Aggravated assault</u>	0	0	0	0 0	0	0 0	0
i. <u>Burglary</u>	0	0	0	0 0	0	0 0	0
j. <u>Motor vehicle theft</u> (Do not include theft <i>from</i> a motor vehicle)	0	0	0	0 0	0	0 0	0

k. <u>Arson</u>	$\begin{array}{c ccccccccccccccccccccccccccccccccccc$
I. <u>Simple assault</u>	$\begin{array}{c ccccccccccccccccccccccccccccccccccc$
m. <u>Larceny-theft</u>	$\begin{array}{c ccccccccccccccccccccccccccccccccccc$
n. Intimidation	$\begin{array}{c ccccccccccccccccccccccccccccccccccc$
o. <u>Destruction/damage/</u> <u>vandalism of property</u>	$\begin{array}{c ccccccccccccccccccccccccccccccccccc$

Criminal offense	Total	Occurrer	nces of Hate crimes	(Category	of Bias for crimes)	
	Race	Religion	Sexual Gender orientation	Gender Identity	Disability Ethnicity	National Origin
a. <u>Murder/ Non-negligent</u> <u>manslaughter</u>	0 0	) 0	0 0	0	0 0	0
c. <u>Rape</u>		0 0	0 0	0	0 0	0
d. <u>Fondling</u>		0 0	0 0	0	0 0	0
e. <u>Incest</u>	0	0 0	0 0	0	0 0	0
f. <u>Statutory rape</u>		0 0	0 0	0	0 0	0
g. <u>Robbery</u>		0 0	0 0	0	0 0	0
h. <u>Aggravated assault</u>		0 0	0 0	0	0 0	0

i. <u>Burglary</u>	$\begin{array}{c ccccccccccccccccccccccccccccccccccc$
j. <u>Motor vehicle theft</u>	$\begin{array}{c ccccccccccccccccccccccccccccccccccc$
k. <u>Arson</u>	$\begin{array}{c ccccccccccccccccccccccccccccccccccc$
l. <u>Simple assault</u>	
m. <u>Larceny-theft</u>	$\begin{array}{c ccccccccccccccccccccccccccccccccccc$
n. Intimidation	$\begin{array}{c ccccccccccccccccccccccccccccccccccc$
o. <u>Destruction/damage/</u> <u>vandalism of property</u>	

### Caveat:

If you have changed prior years' data, you must add a caveat explaining the change. Use the following format: "For (YEAR), Line (X) was changed from (A) to (B) because (REASON)."

# VAWA Offenses - On Campus

For each of the following crimes, enter the number reported to have occurred On Campus.

 Crime
 Total occurences On Campus

 2021
 2022
 2023

 a. Domestic violence
 0
 0
 0

9/18/24, 12:23 PM

2024 Campus Safety and Security Survey

b. <u>Dating violence</u>	0	0	0
c. <u>Stalking</u>	0	0	0

### Caveat:

If you have changed prior years' data, you must add a caveat explaining the change. Use the following format: "For (YEAR), Line (X) was changed from (A) to (B) because (REASON)."

# **VAWA Offenses - Noncampus**

For each of the following crimes, enter the number reported to have occurred in or on <u>Noncampus</u> buildings or property.

Crime	Total occurrences	property	
	2021	2022	2023
a. <u>Domestic violence</u>			0
b. <u>Dating violence</u>			0
c. <u>Stalking</u>			0

### Caveat:


# **VAWA Offenses - Public Property**

For each of the following crimes, enter the number reported to have occurred on Public Property.

Crime		nces on Public Pro	
	2021	2022	2023
a. <u>Domestic violence</u>	0	0	0
b. <u>Dating violence</u>	0	0	0
c. <u>Stalking</u>	0	0	0

### Caveat:

If you have changed prior years' data, you must add a caveat explaining the change. Use the following format: "For (YEAR), Line (X) was changed from (A) to (B) because (REASON)."



# Arrests - On campus

Enter the number of <u>Arrests</u> for each of the following crimes that occurred <u>On Campus</u>.

Crime		Number of Arrests	
	2021	2022	2023

a. <u>Weapons: carrying, possessing, etc.</u>	
b. <u>Drug abuse violations</u>	
c. <u>Liquor law violations</u>	0 0 0
Please Note: Do NOT include drunkenness or driving und	er the influence in liquor law violations.

### Caveat:

If you have changed prior years' data, you must add a caveat explaining the change. Use the following format: "For (YEAR), Line (X) was changed from (A) to (B) because (REASON)."

# **Arrests - Noncampus**

Enter the number of Arrests for each of the following crimes that occurred in or on Noncampus buildings or property.

Crime	Num	ber of Arrests	
	2021	2022	2023
a. <u>Weapons: carrying, possessing, etc.</u>			0
b. <u>Drug abuse violations</u>			0
c. <u>Liquor law violations</u>			0

**Please Note:** Do NOT include drunkenness or driving under the influence in liquor law violations.

### Caveat:

# **Arrests - Public Property**

Enter the number of Arrests for each of the following crimes that occurred on Public Property.

Crime		Number of Arrests	
	2021	2022	2023
a. <u>Weapons: carrying, possessing, etc.</u>	0	0	0
b. <u>Drug abuse violations</u>	0	0	0
c. <u>Liquor law violations</u>	0	0	0
Please Note: Do NOT include drunkenness or driv	ing under the influence in lic	uor law violations.	

### Caveat:


If you have changed prior years' data, you must add a caveat explaining the change. Use the following format: "For (YEAR), Line (X) was changed from (A) to (B) because (REASON)."

# **Disciplinary Actions - On Campus**

Enter the number of persons <u>referred for disciplinary action</u> for crimes that occurred <u>On Campus</u> for each of the following categories.

Do not include disciplinary actions that were strictly for school policy violations. If the disciplinary action is the result of an arrest, please do not count it here; count the violation as 1 arrest.

Crime	Number of persons referred for
	Disciplinary Action



Please Note: Do NOT include drunkenness or driving under the influence in liquor law violations.

### Caveat:

If you have changed prior years' data, you must add a caveat explaining the change. Use the following format: "For (YEAR), Line (X) was changed from (A) to (B) because (REASON)."

# **Disciplinary Actions - Noncampus**

Enter the number of persons <u>referred for disciplinary action</u> for crimes that occurred in or on <u>Noncampus</u> buildings or property for each of the following categories.

Do not include disciplinary actions that were strictly for school policy violations.

If the disciplinary action is the result of an arrest, please do not count it here; count the violation as 1 arrest.

Crime	Number of persons referred for Disciplinary Action			
	2021	2022	2023	

a. <u>Weapons: carrying, possessing, etc.</u>	0
b. <u>Drug abuse violations</u>	0
c. <u>Liquor law violations</u>	0

Please Note: Do NOT include drunkenness or driving under the influence in liquor law violations.

### Caveat:

# **Disciplinary Actions - Public Property**

Enter the number of persons <u>referred for disciplinary action</u> for crimes that occurred on <u>Public Property</u> for each of the following categories.

Do not include disciplinary actions that were strictly for school policy violations. If the disciplinary action is the result of an arrest, please do not count it here; count the violation as 1 arrest.

Crime	Number of persons referred for Disciplinary Action		
	2021	2022	2023
a. <u>Weapons: carrying, possessing, etc.</u>	0	0	0
b. <u>Drug abuse violations</u>	0	0	0
c. <u>Liquor law violations</u>	0	0	0
Please Note: Do NOT include drunkenness or o	driving under the influence in lic	juor law violations.	

### Caveat:

If you have changed prior years' data, you must add a caveat explaining the change. Use the following format: "For (YEAR), Line (X) was changed from (A) to (B) because (REASON)."

# **Unfounded Crimes**

Of those crimes that occurred <u>On Campus</u>, in <u>On-campus Student Housing Facilities</u>, on or in <u>Noncampus</u> property or buildings, and on <u>Public Property</u>, enter the number of crimes that were unfounded.

The total number of unfounded crimes should include all criminal offenses, hate crimes, domestic violence, dating violence, or stalking incidents that have been unfounded. Arrests and disciplinary actions cannot be unfounded.

	Number			
	2021	2022	202	
a. <u>Total unfounded crimes</u>		0	0	0

**Please Note:** If a reported crime is investigated by law enforcement authorities and found to be false or baseless, the crime is "unfounded." Only sworn or commissioned law enforcement personnel may unfound a crime.

Count unfounded crimes in the year in which they were originally reported.

### Caveat:

If you have changed prior years' data, you must add a caveat explaining the change. Use the following format: "For (YEAR), Line (X) was changed from (A) to (B) because (REASON)."